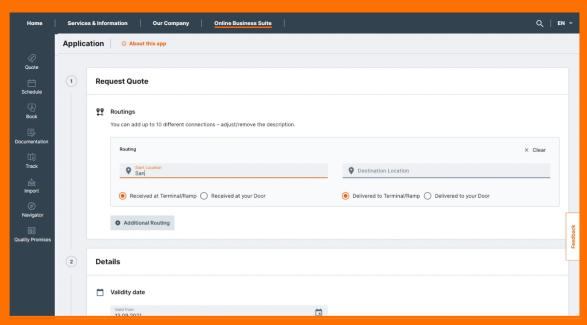


Quick Quotes

Quick and Easy Way to Get Freight Rates.

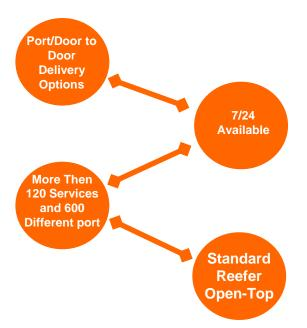


You can click here for detailed information about Quick Quotes.



Quick Quotes – Key Features

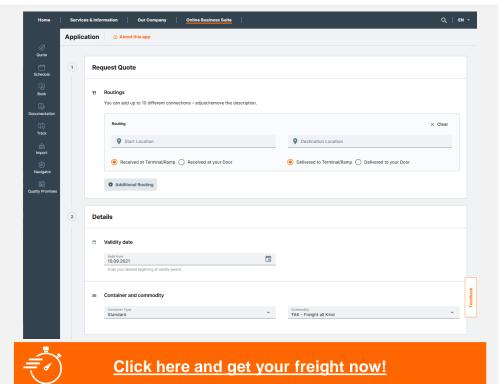
Generate an quote in just 30 seconds!



Remarks:

You can request 10 of the same freight rates.

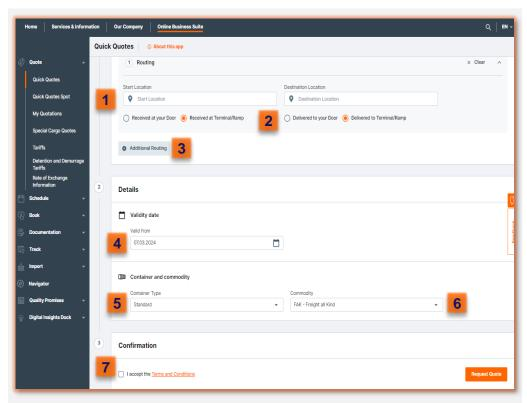






Quick Quotes - 1

- A drop-down menu will provide you with location suggestions as you enter your Start/Destination Location in the corresponding field. To select the desired location, simply click on the location suggestion. It is possible to select a custom POL and/or POD for Domestic Start and End locations.
- 2. Select the desired **shipping type** by clicking on the relevant field. Quick Quotes offer **terminal/ramp** or **door** delivery.
- Additional Rotation option available. You can request up to ten port pair combinations at the same time.
- 4. You can set the validity date yourself. After you make your selection or write the date you want, your validity date will be based on that date as the start date and the last day of the month you selected will be the expiry date.
- Select the container type you want. Quick Quote Freight Quotes provide prices for standard Dry and Reefer and Open Top in metered containers.
- Select the desired Commodity Type. If there is no special goods type for the route you selected, FAK is provided by default. Click once on it to see the options.
- Remember to accept the terms and conditions and click Request Quote.



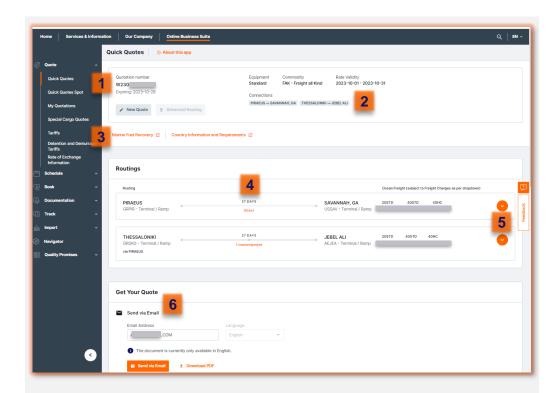




Quick Quotes - 2

- 1. Your quotation number will appear at the top of the page.
- 2. The routes you request are listed here and you can understand whether they are direct or transit.
- You can examine the terms and conditions of the countries included in your freight in detail in the country information and requirements link.
- Total travel time is available here.
- 5. If you click the drop-down button, you can see the details. You can find the details on the next page.
- You can send the offer to your e-mail address. From here, your requests will be in xlsx format. If you still want to get it as a pdf, you can get it from the "My Quotations" screen.



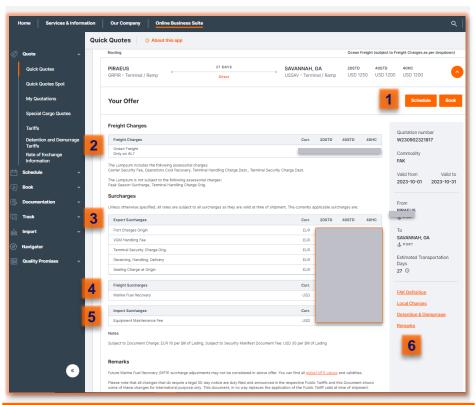




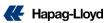


Quick Quotes – Quotation Details

- You can easily proceed to the next step with the Book and Schedule options under your freight offer.
- 2. Freight Charges
- 3. Export Surcharges
- 4. Freight Surcharges
- 5. Import Surcharges
- You can check other details here.





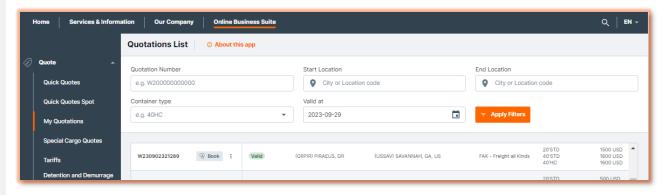


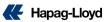
My Quotations

All quotations you request are kept in the "My quotations" section. You can filter for a specific quote search.

Then you can choose our price offer to download the PDF file to your computer or use the "Book" option to get a reservation.



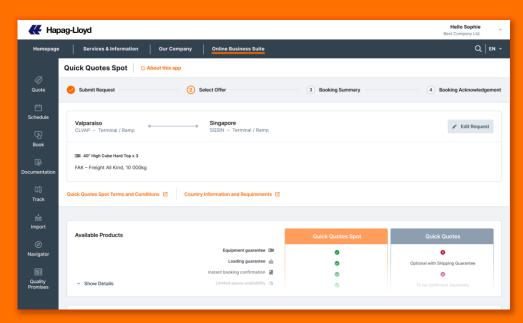




Quick Quotes Spot

Get your warranty.

Get your spot quotation, see directly the available sailings for your chosen route and get your confirmed reservation with your place guarantee.



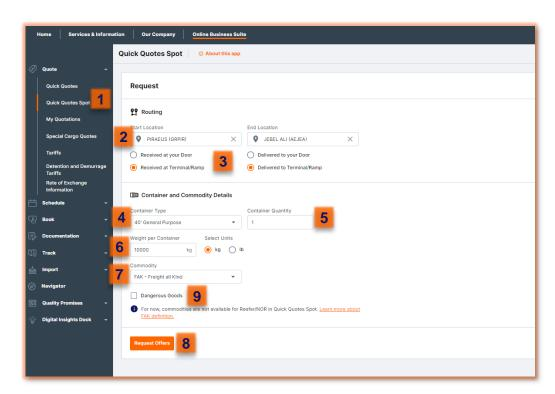
For more information about Quick Quotes Spot, click here.



Quick Quotes Spot (QQS) -1

- You can access Quick Quotes Spot from the menu on the left.
- Enter the start and end locations.
- 3. You can include pre/end carriage in your selections.
- Select the container type.
- Enter the number of containers(Max 20 per booking).
- 6. Enter weight in pounds or kilograms per container
- QQS is only available for FAK goods (excluding goods such as foodgrade, cotton and charcoal), for exempt goods please check the <u>FAK definition</u>. Restricted goods, dangerous goods and oversized cargo are not included in QQS.
- 8. Use the Request Offers button to see the offers.
- 9. Dangerous Goods available for Quick Quotes only.

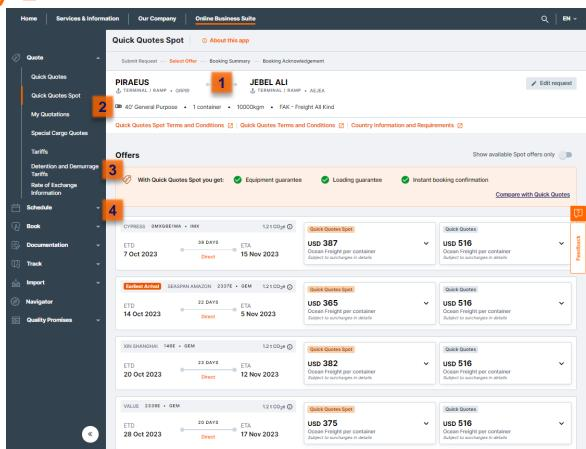






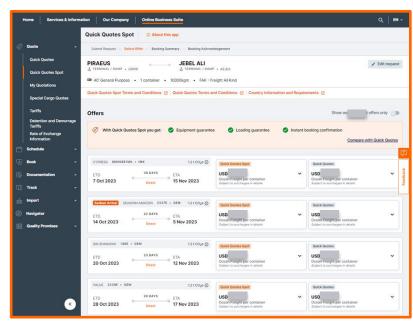
Quick Quotes Spot (QQS) -2

- Your port to port selection is located here.
- 2. You can check the container type, quantity and weight you have chosen here.
- 3. If you are going to buy booking for the first time, we recommend that you carefully read all the terms and conditions on the screens you will use. These fields may be updated, although not very often. The conditions in the booking you received before may not be valid. Therefore, not skipping this part will ensure that the whole process is completed without any problems. If there are points that are not understood, we recommend that you coordinate with your customer representative or our sales department.
- Our current products for the route you choose are located in this area. You can compare the Quick Quotes and Quick Quotes Spot distinctions we mentioned on the previous pages here.



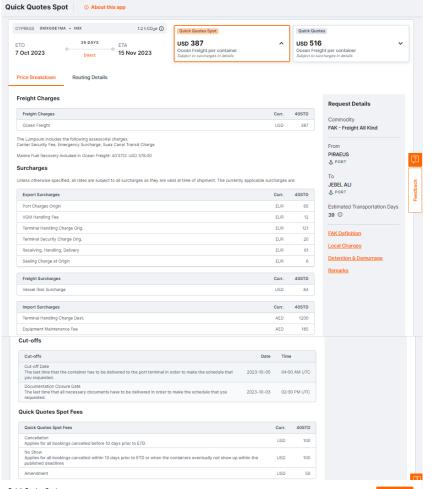


Quick Quotes Spot (QQS) -3



Bids are sorted by ETD. On this screen, you can see the offers for both QQ and QQS. If you click on the arrow under the relevant offer, you can review the offer details, by using the Book Now button, you can accept the relevant offer and complete the booking process.

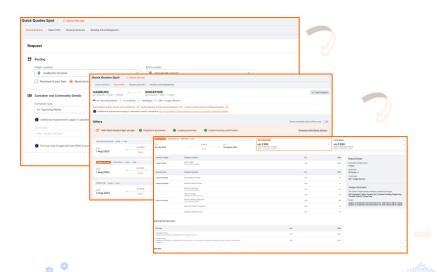
We strongly urge you to review the terms and conditions. Here we will see that the validity of the offer will be 180 minutes. Changes such as routing, ship schedule, container type and number of containers are not allowed for reservations you will receive through QQS. A change to reduce the container quantity is considered a cancellation or No-Show depending on the communication time, so a cancellation fee or No-Show fee will apply.

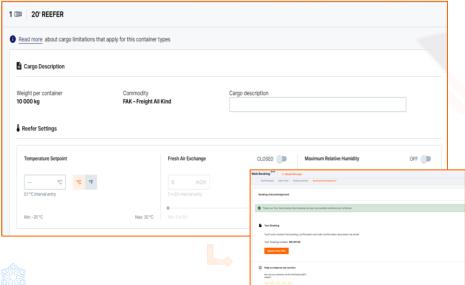


Quick Quotes Spot (QQS) – Reefer

You can now submit your Reefer Equipment Freight requests via Quick Quotes Spot.

For Refeer Equipment requests, as stated on the previous page, it is sufficient to select the 20 or 40 operating reefer container types after selecting the exit and destination points of the load. The system will guide you and in the last step you can choose different conditions (temperature, humidity, fresh air) or the same conditions for all containers.





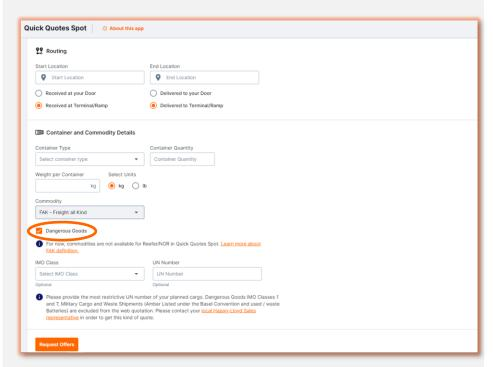
Keep Cool, We Care, Hapag-Lloyd



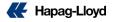
Quick Quotes Spot – Dangerous Goods

Dangerous Goods can be book via the QQ platform, but currently, it is listed under the Spot tab. By selecting the Dangerous Goods tab, you can obtain DG quotations. However, at the moment, DG cannot be utilized in your spot quotations.

*Explosives and Radioactive Substances unavailable for Quick Quotes right now







Quick Quotes Spot (QQS) - FAQ / subject to change

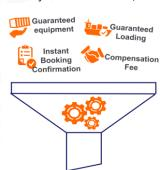
?

QQ Spot product features:

- · QQ Spot is a one-time freight application that includes space and equipment approval for a specific vessel.
- Dry cargo 20 STD, 40 STD, 40 HC, 20 RE, 40 RE ve 40 NOR equipments available. Not available for Special and DG cargos.
- Only partial corrections can be made for bookings made with QQ Spot. Adding inland transport to the destination location, BL Merge/Split BL, Booking Split Changes made may be subject to a fee. (Merge/Split BL, Split Booking, Booking Cancellation, Reducing the Number of Containers)
- QQ Spot guarantees equipment and location. There is a guarantee to be loaded on the booked ship or on another ship that will depart within +/- 2 from the booked ship's ETD.
- Pre- and end carriage bookings can be taken.
- Freight is only valid for standard and reefer containers and reservations can be made for 20 or 40 containers. 2 container types cannot be selected at the same time for a single reservation.
- A reservation can contain a maximum of 20 containers, a reservation can be made for a single ship (DP voyage) and you can have a maximum of 100 TEU for each ship (DP voyage). (More than one reservation can be made for the same ship, provided that it does not exceed 100 TEU in total.)
- The validity of the freight received is 180 minutes and the quotation number does not appear before the reservation is completed. After the reservation is made, the foy and rate confirmation will be sent to you automatically by the system via e-mail. The quotation you received through QQ Spot will begin with the letter "V". You can access this quotation from the "My Quotations" screen, but you cannot use it in any transaction.
- Quotation received cannot be used for other reservations. Can be combined under B/L.
- Standard freetime is provided in all destinations and additional freetime can be purchased from Navigator. (max 10 days)
- · The expense items in the quotation are fixed. PSS, MFR etc. Items that may change are not affected by the tariff change, GRI is not applied.
- For cancellations or drop-offs made by you up to 10 days prior to ship departure (ETD), a Per Container Fee will be applied and the No Show fee will be deducted.**
- · Booking Party is entitled to receive compensation per container for the following situations received via Quick Quotes Spot: ***

- a) Failure to provide equipment on the dates specified in the booking confirmation.
- b) In case the loading ship cannot be loaded (except for the cases outside the control of Hapag-Lloyd).
- c) In case the departure ship is delayed by 10 days or more from the ETD specified in the initial booking confirmation.

Relevant information may vary. For more detailed information Please check the Frequently Asked Questions (FAQ) on the QQS Page.



Quick Quotes Spot offer...

... first come, first served



^{*}You can learn the relevant port conditions from our Sales Representative friends.

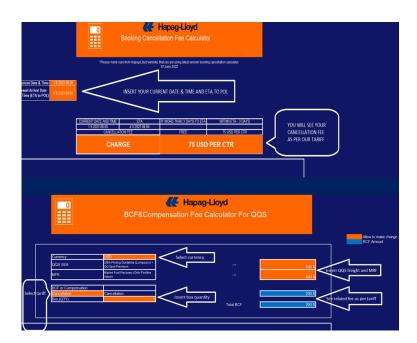
^{**}Tariffs may vary.

Booking Cancelation Fee Calculator

If you find yourself needing to cancel your booking, please remember that there may be fees.

To calculate this amount, we recommend downloading the BCF Calculator file from the <u>FAQ</u> section on our local website to see the Booking cancelation fee.



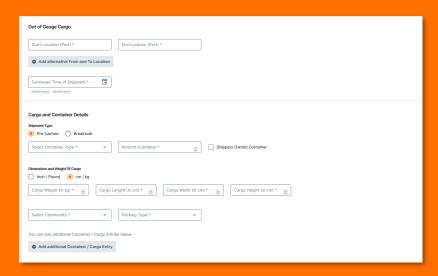




Special Cargo Quotes

Easy. Online. Customized.

Easily get your customized quote online for out of gauge or bulk cargo with Hapag-Lloyd.



For more information about Special Cargo Quote, click here.

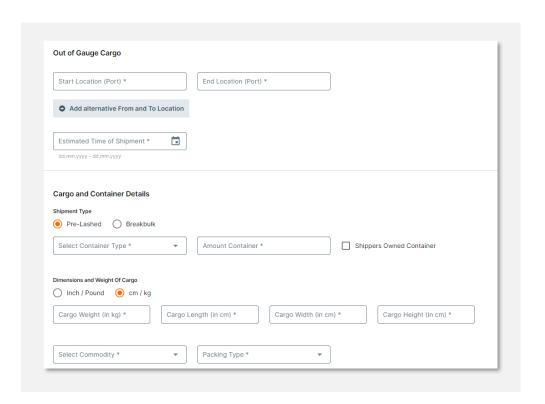


Special Cargo Quotes

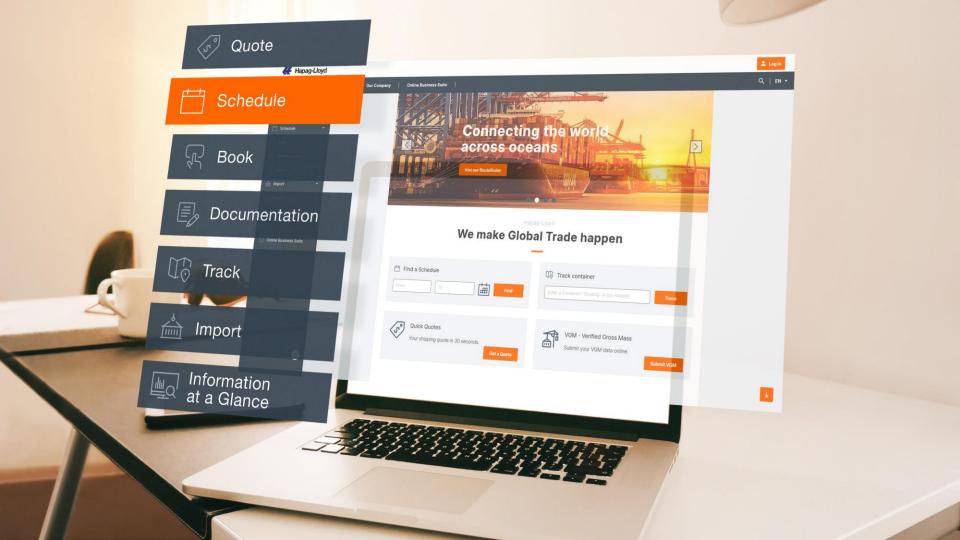
- It can be used for bulk cargo and oversize cargo.
- Customized offer according to your needs.
- Your offer is handled directly by our dedicated cargo specialist team.







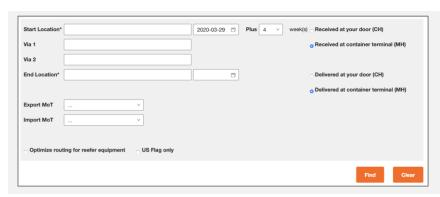




Interactive Schedule

Interactive Schedule

Our **Interactive Schedule** Platform is an easy search tool to search for our Hapag-Lloyd cruise services and provides a quick overview of the most available next available sailings.



You can click here for the Interactive Schedule user guide.

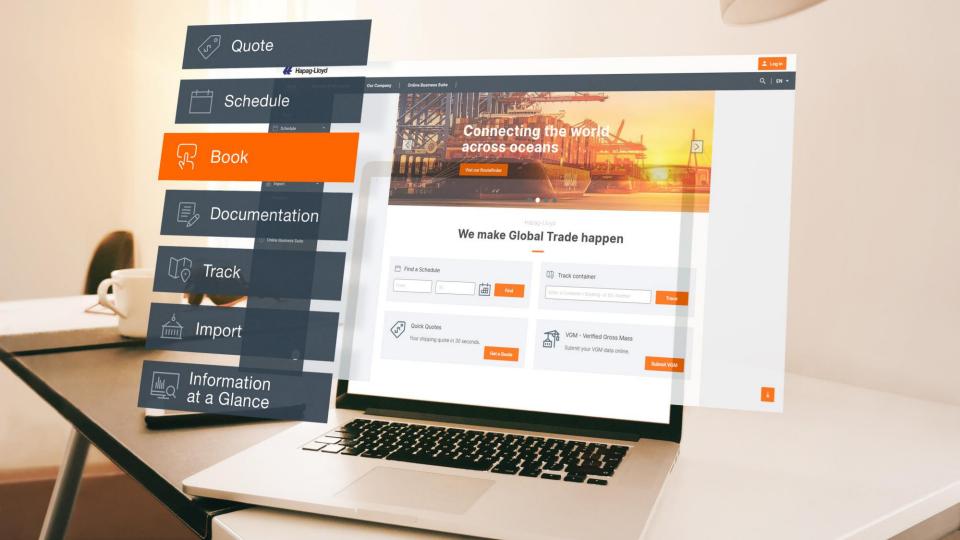
It provides;

- Multiple forwarding alternatives grouped as the first and second options most suitable for your business.
- You can call port-to-port and door-to-door (or a mix of these options).
- Estimated departure and arrival date, even for internal shipments.
- Overview of transfer information.

You can learn more about Interactive Schedule by clicking here.

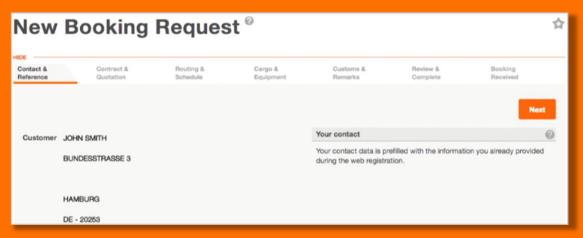






Web Booking

Request your reservation with just a few clicks and manage it in one place.



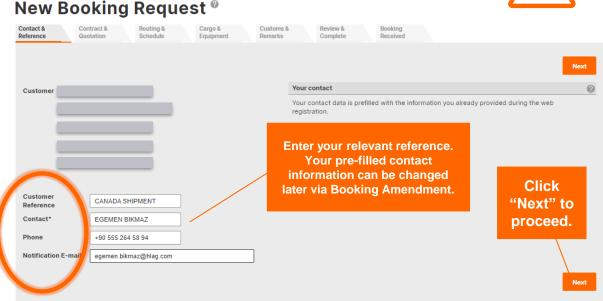
You can get more detailed information about Web Booking here.



Web Booking - Contact & Reference



- "Customer Reference" is not mandatory, but allows easy identification of individual reservation request at any time; You can think of it as the title of booking.
- Contact
 Insert the name of the person responsible for the reservation request.
- Please enter an email address from which you would like to receive confirmation of the reservation and future correspondence regarding the status of your reservation.





Web Booking - Contract & Quotation



1. Quotation / Contract No.

Freight is processed here directly from the Quick Quotes section. The validity of the offer is important for your reservation request.

2. Valid to

The validity of the quotation / contract. Make sure your validity matches the ship departures.

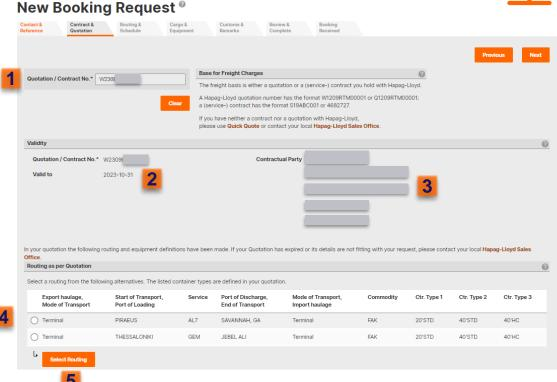
3. Contractual Party

The address of the party to which the reservation request will be sent.

4. Routing as per Quotation.

The Routing will be displayed as per Quotation. Routing options automatically pulled from your Quick Quote. The rotation will be displayed based on your freight quote.

Select Routing → Vessel schedule.





Web Booking - Routing & Schedule - Part 1

1. Start location / End location / Via 1, Via 2

It shows where your shipment begins and ends and where your shipment is in transit. Since your reservation request is based on QQ, this information will be displayed automatically.

2. Start date / End date

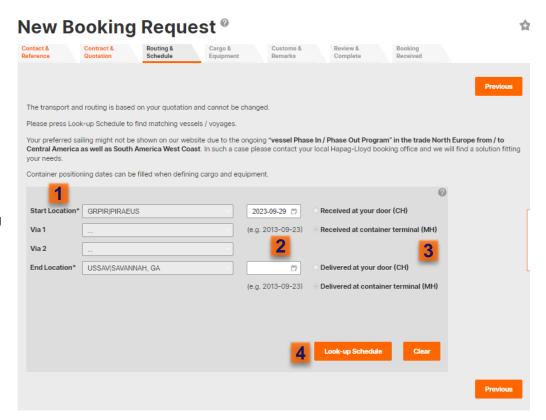
This is the part where the ship departure dates are filtered.

3. Received/Delivered at your door (CH),
Received/Delivered at container terminal (MH)

Carriage detail from the Quick Quotes Offer of your booking request responsible for your type of transport at the origin/destination point.

4. Look-up Schedule

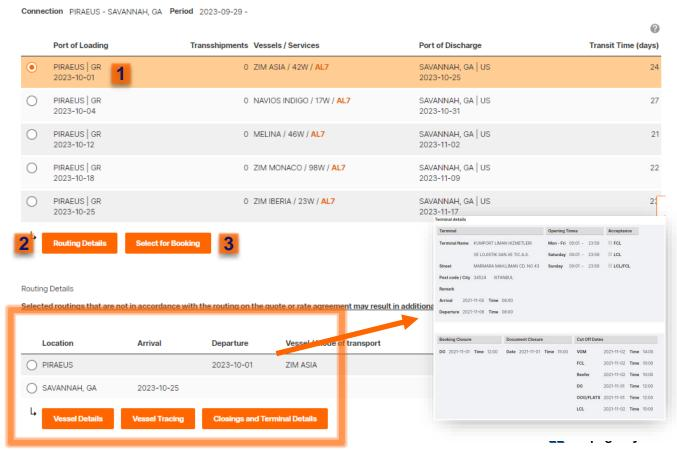
Shows the ships according to the reservation parameters. Note: It is imperative to look at the ship's schedule before continuing to create your reservation request.





Web Booking: Routing & Schedule page - Part 2

- 1. Related ships and departure/arrival dates are available in this section.
- 2. By pressing "Routing Details", the selected routing will be displayed at the bottom. You can also see the cut off dates if you click on the "Closings and Terminal Details" button.
- **3.** You can choose your ship from the "Select for Booking" option and proceed to the next step.



Web Booking: Cargo & Equipment - Part 1 (CH)

1. Container Type

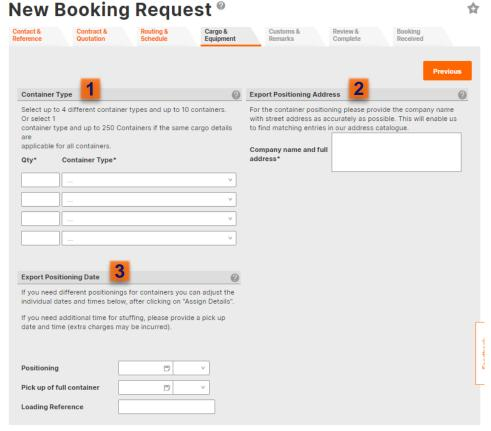
Select up to 10 containers from up to 4 different container types. Where your reservation request is based on a quote, this information will be limited to display as defined by the offer.

2. Export Positioning Address

Please fill in the address of the place of loading clearly and in detail.

3. Export Positioning Date

This section is only valid if the transport of your reservation request is defined as inland transport. It includes the dates when the TIR will approach and leave the place where it will load with an empty container. It is not mandatory to fill.





Web Booking: Cargo & Equipment - Part 2

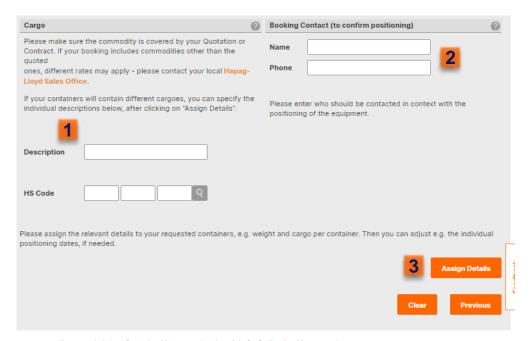
Cargo Description / HS Code (Harmonized System Code)

When the Cargo Description/HS code is entered here, it will be assumed that the information for all containers is the same and copied to all reserved containers. If you have more than one cargo, this information can be entered later. This step is not mandatory.

2. Booking Contact

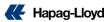
Information of the contact person to be reached at the installation site.

3. You can continue to enter your load information from the **Assign Details** option.



ou may save the current status of your booking request as template for further booking requests.

Copy Data into Template



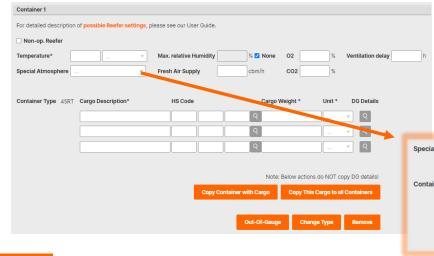
Web Booking: Cargo & Equipment - Part 3

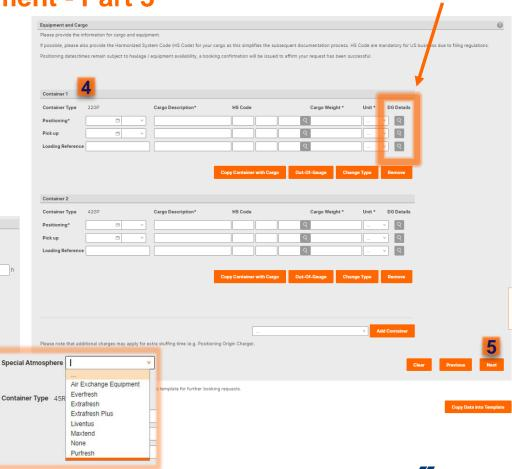
4. Cargo weight and its unit

If you have more than one cargo, you can enter the relevant information for each one here.

5. You can continue with the **Next** option.

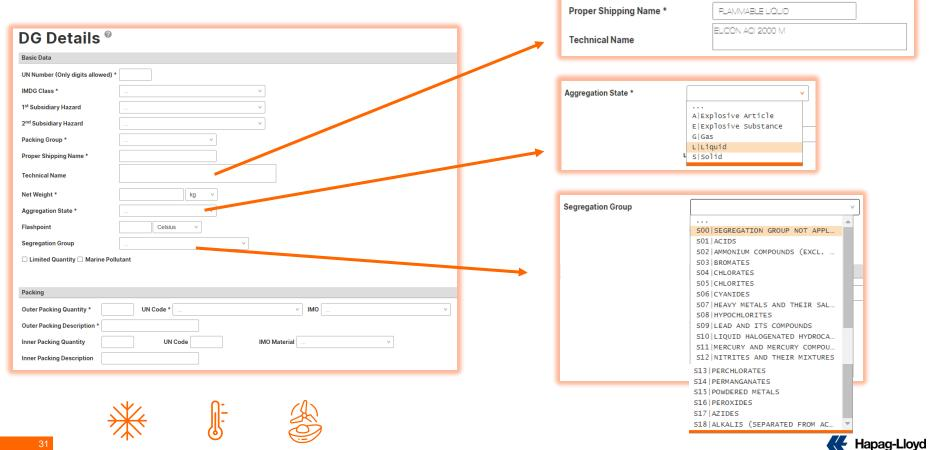
Reefer:







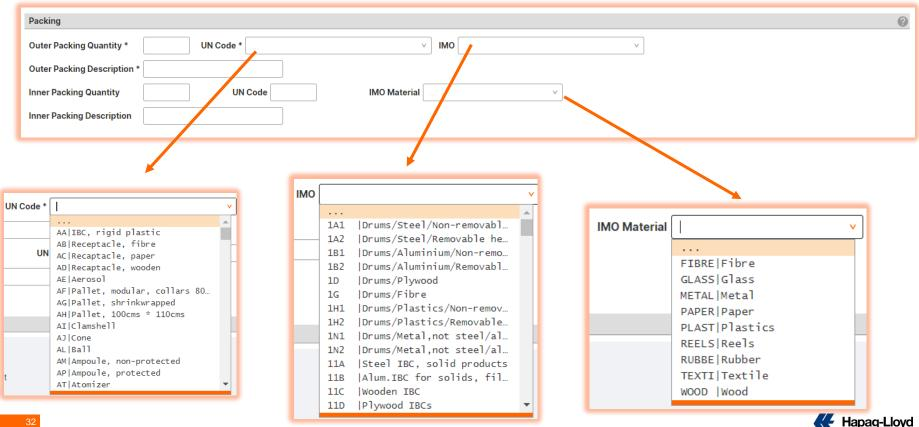
Web Booking: Cargo & Equipment - Part 4 (DG)



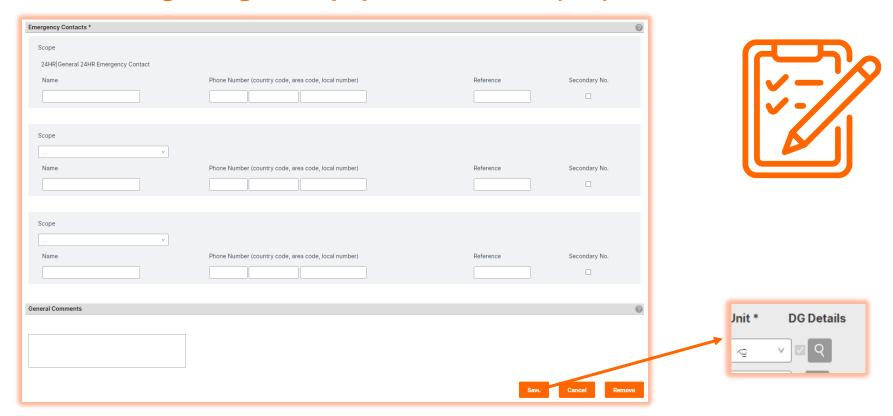


Web Booking: Cargo & Equipment - Part 4 (DG)





Web Booking: Cargo & Equipment - Part 4 (DG)





Web Booking: Customs & Remarks

1. Customs reference (when applicable) – fill in if a required customs code for the respective countries is required.

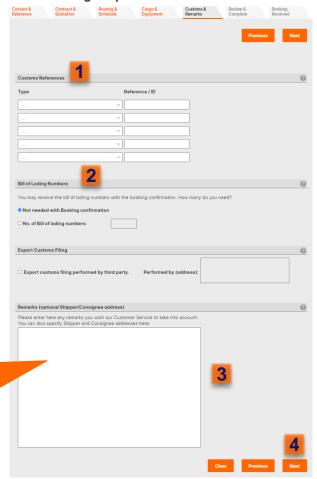
2. Bill of Lading Numbers

If you want to define this later after the booking process, select the option "Not needed with booking confirmation". If you would like to receive the "Original Bill of Lading Numbers" with the booking confirmation, you can enter the amount here (excluding the number of copies). Therefore, select the "Original Bill of Lading (OBL) number" option.

3. Remarks

Additional explanations. This box can be used to provide other instructions not currently covered.

4. You can continue with the **Next** option.



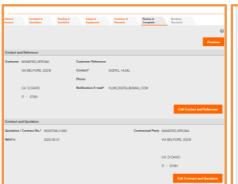
New Booking Request®

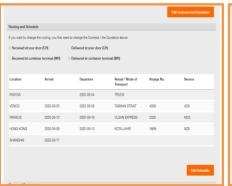
Example:

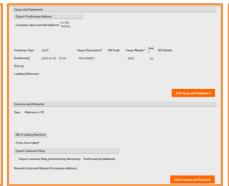
HL LIVE

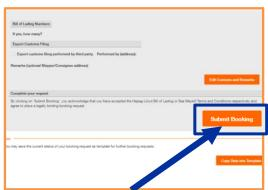


Web Booking: Review & Complete









• In the Review & Complete tab, the information you entered is summarized to allow the details to be reviewed before submitting your reservation request. If any of the details is wrong, you can select the relevant tab and correct it before posting. If you have chosen to change any details under the relevant tabs, you can do so by selecting the "Edit" button.

Submit Booking

Select "Submit Reservation" to send your reservation request to Hapag-Lloyd. This will be followed by a confirmation of receipt with your booking reference. These details can also be reviewed in the "My Bookings" tab. If you do not wish to submit your reservation request at this stage, it will be stored on the "List of Requests" page and may be placed at the top of the table with other incomplete reservation requests. From here you have the option to complete it at a later date.

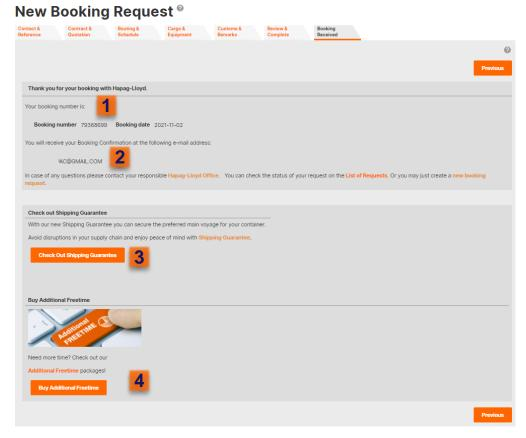


Web Booking – Booking Received

- 1. Your booking reference number.
- **2.** Booking Confirmation will be sent to the email address provided.

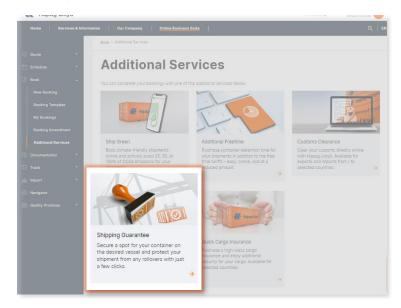
You can also review the following sections:

- 3. Shipping Guarantee
- 4. Additional Freetime





Shipping Guarantee



- With Shipping Guarantee you can protect your shipment against any ship changes for full sea freight, including transit ports.
- If you book through Hapag-Lloyd's Web Booking or Hapag-Lloyd Navigator, you can get a Shipping Guarantee.
- The reservation cancellation fee is 100% of the Cargo Guarantee fee.
- The reservation change fee is 50% of the Cargo Guarantee fee.

You can get your download guarantee in two steps.

- 1. After submitting your reservation via Web Booking or Hapag-Lloyd Navigator, click " Check out Shipping Guarantee ".
- 2. Review the Shipping Guarantee fees, agree to the terms and conditions, and click "Purchase Shipping Guarantee".

If you have already made your reservation and would like to purchase a Shipping Guarantee directly, please <u>click here</u>. You will then receive a booking confirmation that includes the Shipping Guarantee.

Get your Shipping Guarantee by clicking here!



Additional Freetime

- You can purchase Additional Freetime immediately after making a reservation through our Web Reservation.
- You can buy Freetime for your reservation until the ship arrives at the port of destination.
- If you forgot to buy don't worry! You can also find it via Hapag-Lloyd Navigator.
- Applicable to 20ft, 40ft, 40ft standard HC container and containers containing dangerous goods.

Remark:

Freetime days purchased will be counted in addition to the applicable non-scheduled days.

How to purchase Additional Free Time?

You can purchase Additional Freetime in just a few clicks:

After you create your online reservation, you can get it directly.

You can also purchase Freetime through Hapag-Lloyd Navigator if you have an existing reservation.

You can then select your preferred Free Time day packs, accept the Terms and Conditions and click the "Buy" button.

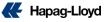




Here you can get Additional Freetime Now!

FOR STANDARD DEMURRAGE-DETENTION TARIFF;

https://www.hapag-lloyd.com/en/online-business/tariffs/detention-demurrage.html



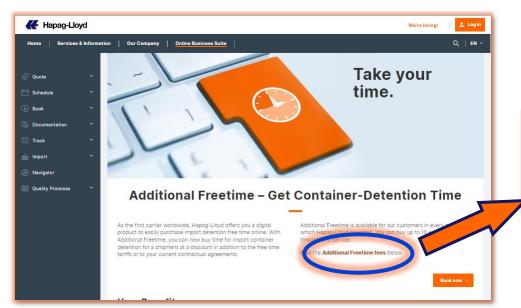
Additional Freetime

Additional Freetime pricing may differ from port to port.

To access tariff details

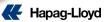
Via Online Business Suite;

Book > Additional Services > Additional Freetime > About This app > Additional Freetime fees.



Additional Fre	eetime - Surcharge Matrix (Container Ty	# Hapag-Lloyd			
Geo To Region	To Country & Geo Location	Valid From	Valid to	Publish date: 20'GP	7/1/2023 40'GP/HC
Asia	China, Taiwan	7/1/2023	Until further notice	15 / box & day	30 / box & day
Asia	Hong Kong	7/1/2023	Until further notice	25 / box & day	50 / box & day
Asia	Australia, New Zealand	7/1/2023	Until further notice	25 / box & day	50 / box & day
Asia	Japan, Korea	7/1/2023	Until further notice	25 / box & day	50 / box & day
Asia	Cambodia, Myanmar	7/1/2023	Until further notice	25 / box & day	25 / box & day
Asia	Brunei Darussalam, Indonesia, Laos, Malaysia, Philippines, Singapore, Thailand, Vietnam	7/1/2023	Until further notice	25 / box & day	50 / box & day

Click here to go to our "Additional Freetime" Page



Ship Green



For detailed information about Ship Green, you can find the information here.



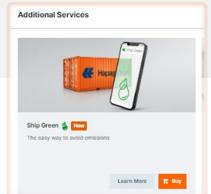
Ship Green

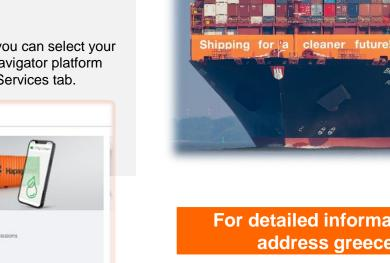


- With Ship Green, one of our most up-to-date services, you can reduce the emission rate of your shipments.
- By adding Ship Green to your load, you can eliminate 25%, 50% and 100% emissions.

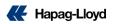
How to get Ship Green?

If you have an existing reservation, you can select your reservation from our Hapag-Lloyd Navigator platform and purchase it from the Additional Services tab.



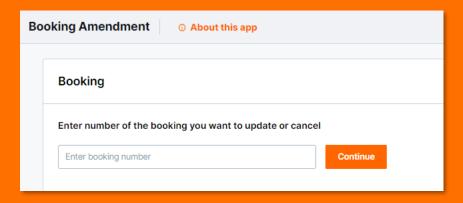






Booking Amendment

Submit a revision request online to your reservation.



You can get detailed information about Booking Amendment here.



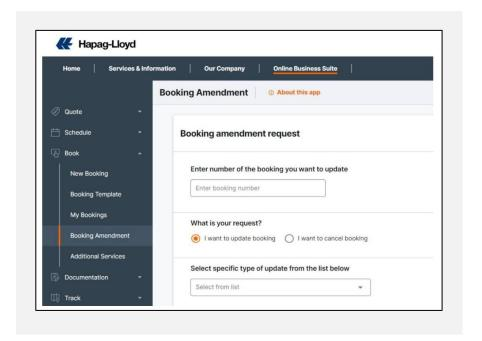
Web Booking Amendment

In order to avoid delays in your transactions, we kindly request you to send us your change/cancellation requests regarding your bookings only via this web form, and not to send us an email separately for the same change/cancellation requests.

In order to access it, the "Booking Amendment" option under "Book" in the menu on the left side of our "Online Business Suite" page must be clicked. The correction/cancellation requests you have passed will be checked by our relevant team, and the necessary information will be given under the case number sent to you after the form is filled, based on the suitability of the requested change.

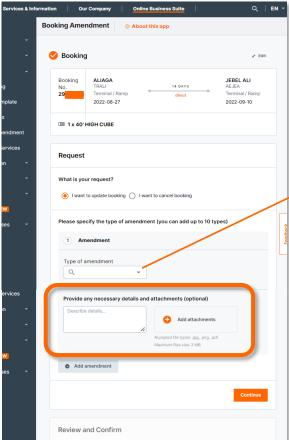
You can also easily access the web form we have prepared for you by clicking the "Update Booking" or "Cancel Booking" options under the "Navigator", which we will refer to on the next pages.

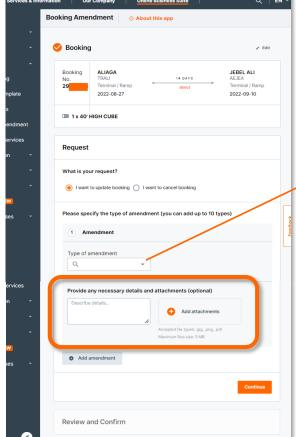
After you submit your request to us, an information e-mail will be sent to you automatically stating that your request has reached us, together with the case number. In the last step, we kindly ask you to check the accuracy and validity of the e-mail address specified in the form.

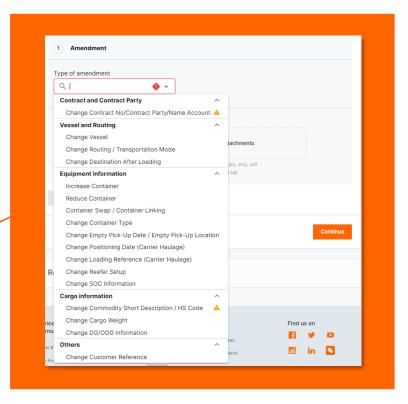




Web Booking Amendment



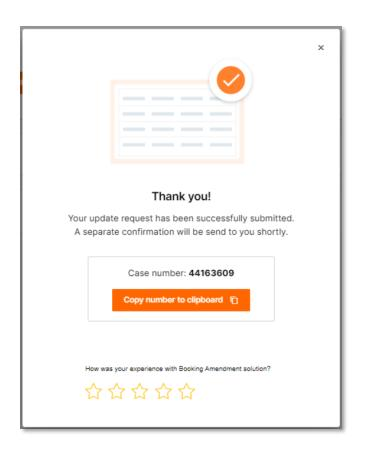




You can find detailed information by clicking here.




Web Booking Amendment



If your request is received, a window like the one below will appear and the "case" number where your revision is tracked will appear on the screen.

You can find detailed information by clicking here.



Chat BOT

Get answers to your questions immediately.

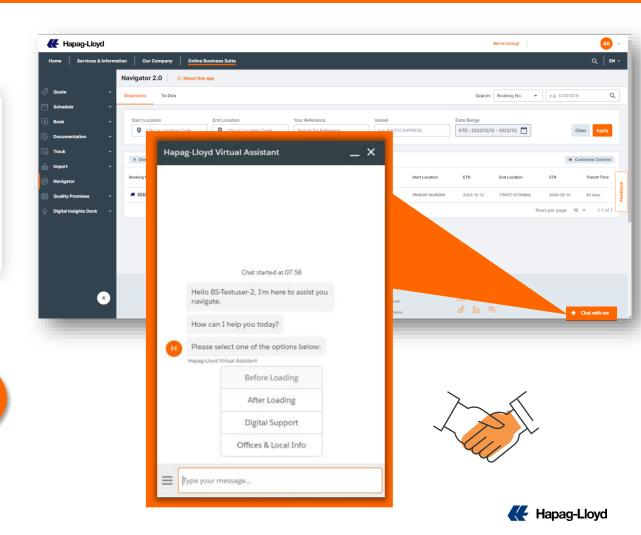


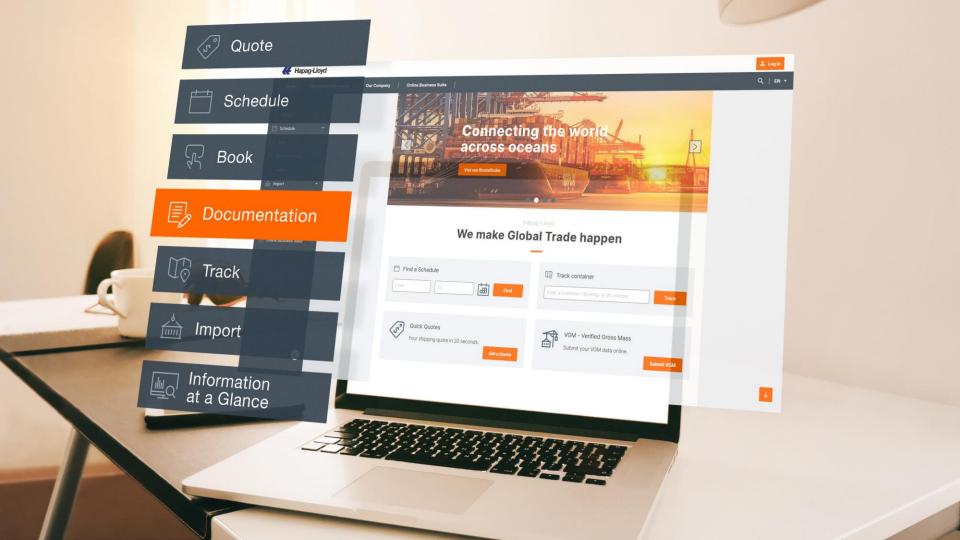
More details...

Chat BOT

With our new Virtual Assistant application, you will get answers to your basic questions much faster.

To use our virtual assistant, which you can use for your pre/post-installation transactions and more, you must first log in to your membership.

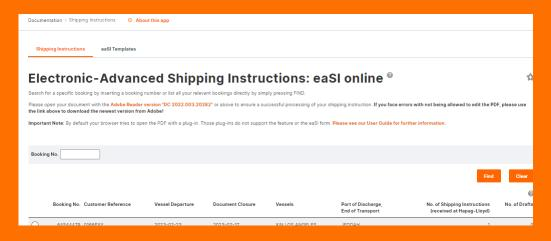




Shipping Instruction

electronic-advanced Shipping Instructions

Submit your instructions immediately via PDF.



You can get detailed information about Shipping Instructions here.



Shipping Instruction

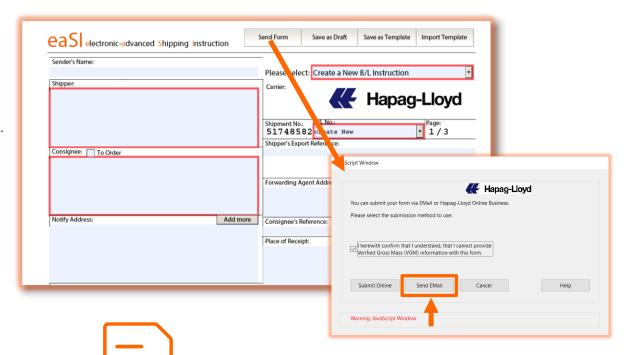
Via EASI form:

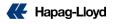
- You can transmit your instruction faster than other platforms.
- You can create new BL.
- You can revise your instruction.
- You can convert to original or Sea Waybill.
- AMS information can be insertable.
- You can enter your cargo information in detail.

You can click here for the EASI form usage guide video.

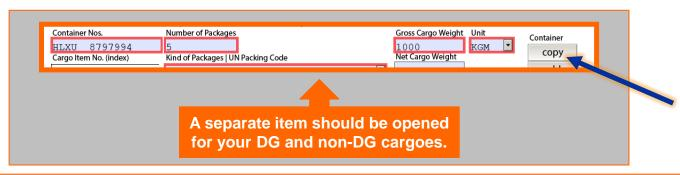


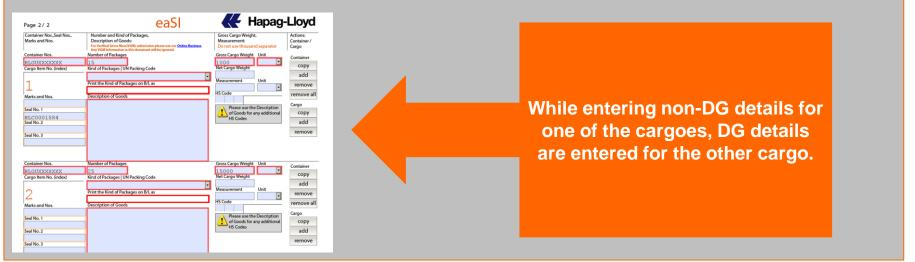
Make sure you are running the latest version of ADOBE READER!

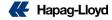




Shipping Instruction (DG)



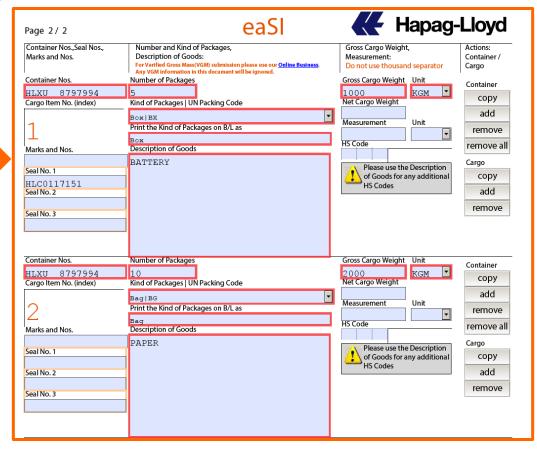




Shipping Instruction (DG)

As you can see in the example, there are 1000 kg and 5 outer package products in the container numbered HLXU 8797994, while there are 2000 kg and 10 packages of non-DG products in the second cargo detail.

If you are sending the instruction via INTTRA, a second cargo must be created with the "copy cargo" option in the same way, and a separate entry must be made for DG and non-DG items.





Loading Instruction (AMS)

AMS transitions are completed in 3 ways:

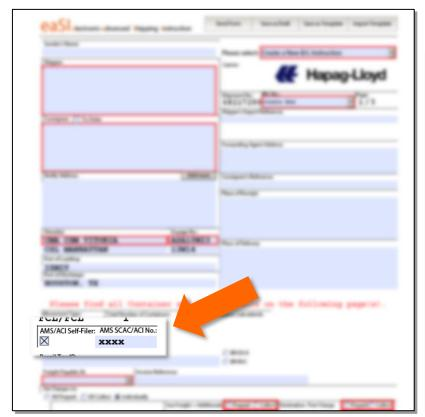
- The line BL and if the AMS transition is requested by the line, the actual loader and buyer information is written on the EASI form and transmitted to us. Then your AMS HBL numbers are processed on the draft.
- Agents can be used on Line BL, but the transitions are made by the customer. Afterwards, the SCAC code
 transmission is expected by the customer and the SCAC code received from the customer is processed and
 the transition is made by you. Accordingly, the migration is integrated into the system (AMS HBL number is
 not created, there is no need to transmit real uploader and receiver information.).
- The real receiver and the real loader are written on the line BL. In this case, the AMS HBL number is not given, the transition is provided automatically and the line does not interfere.

Loading Instruction (ACI)



Shipping Instruction (AMS/ACI)

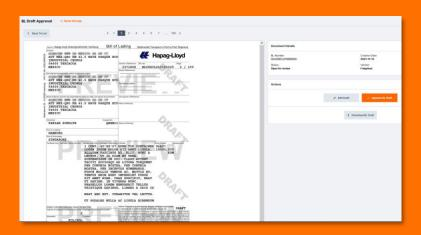
AMS transitions are completed in 3 ways:





Page 3 / 3	eaSI	# Hapag-Lloyd			
True Shipper & Ultimate Consignee					
		add			
1 House B/L No. used for this combination:		Copy Master B/L remove			
True Shipper:	Ultimate Consignee:				
Cargoes Available:	Carg	goes Linked to this Shipper / Consignee Combination:			
	>>				
		back			
		add			

With our BL Draft Approval web solution, you can now easily review, edit and approve your bill of lading or sea waybill instantly.

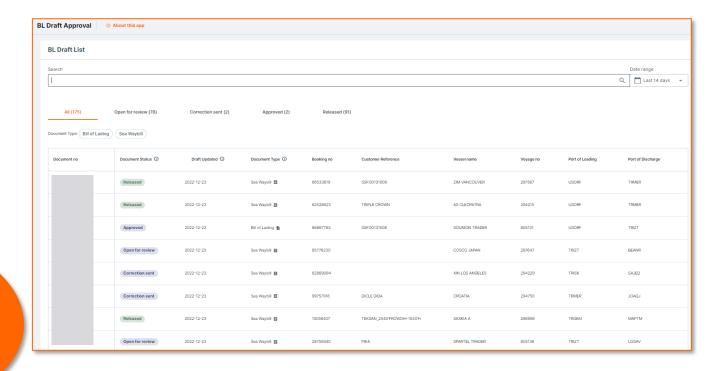


You can get detailed information about BL Draft Approval here.

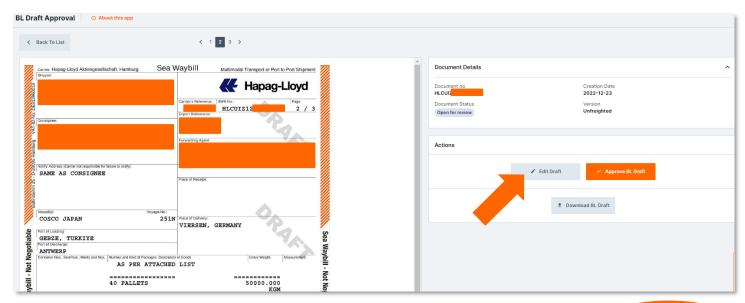


Choose your bill of lading.

As of June 26 2023, we do not accept your bill of lading revision requests from our email addresses, and we request you to submit a request only through this platform.







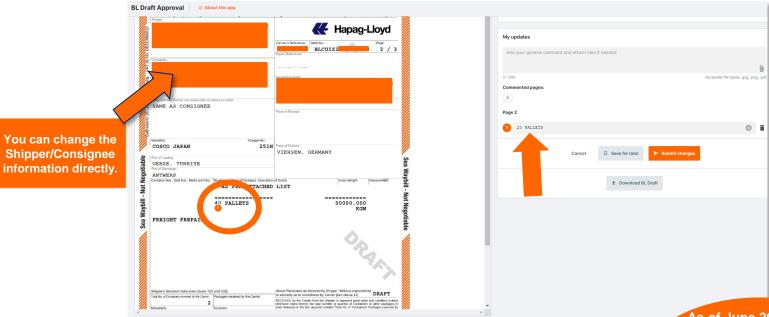
Review your draft:

- -Edit draft, revise
- -Download BL Draft option.

You can reach our **BL Draft Approval** platform by clicking here.

As of June 26 2023, we do not accept your bill of lading revision requests from our e-mail addresses, and we request you to submit a request only through this platform.



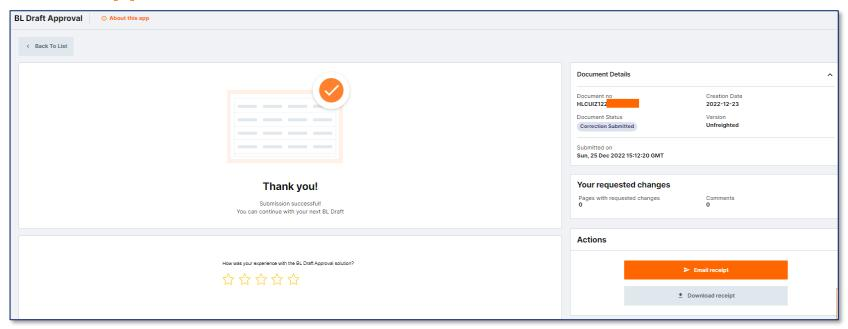


 To make a revision, select the place you want to change and enter the information you want, and click submit changes and pass your request.

You can reach our **BL Draft Approval** platform by clicking here.

As of June 26 2023, we do not accept your bill of lading revision requests from our e-mail addresses, and we request you to submit a request only through this platform.



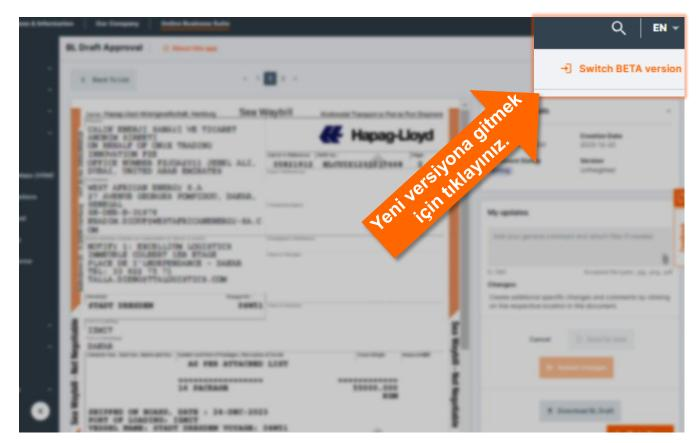


Your revision transactions will be processed as soon as possible.

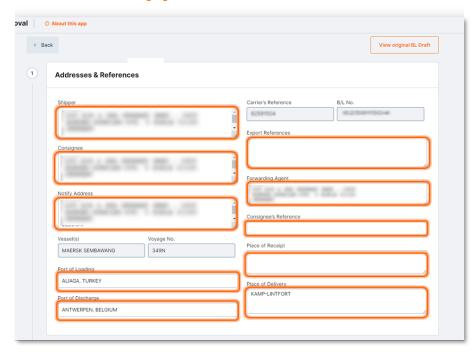
You can reach our **BL Draft Approval** platform by clicking here.



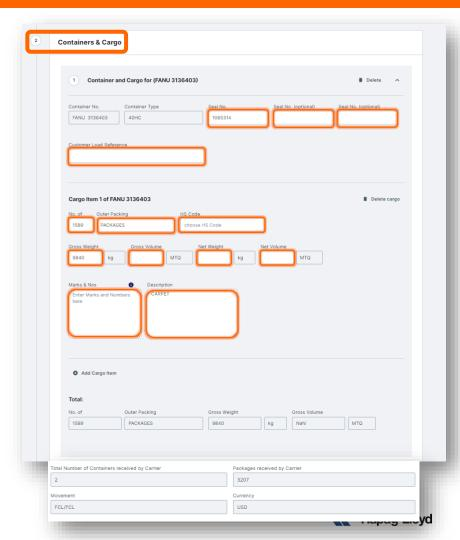
You can make your revisions much faster from our new version!

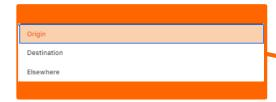






• To revise, select the location you want to change and enter the information you want.

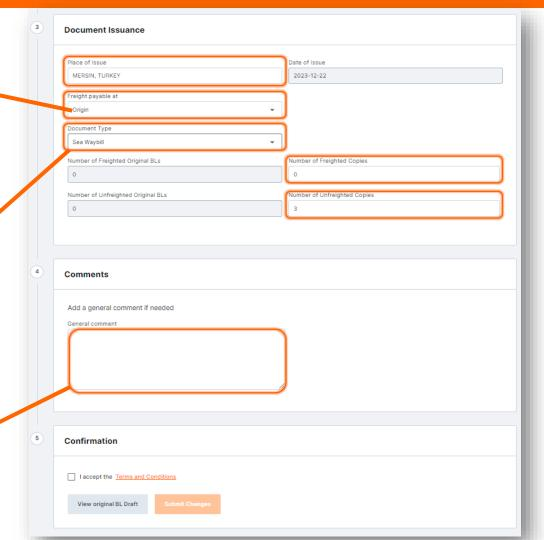


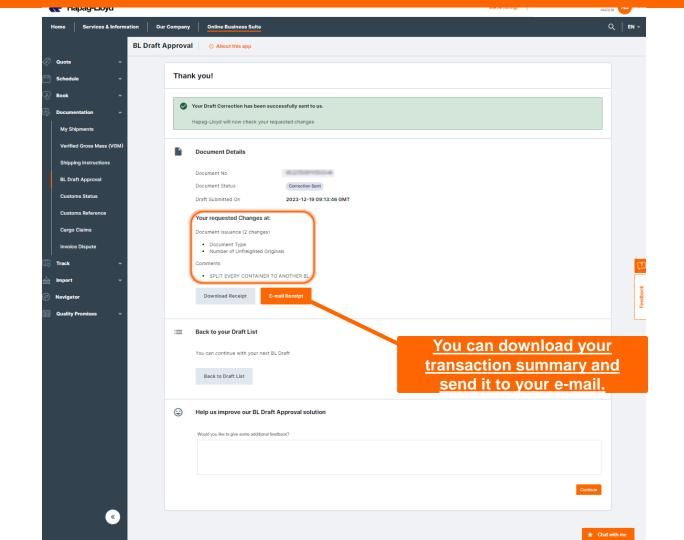


Sea Waybill Amendment

Original
Sea Waybill
Electronic (eBL)

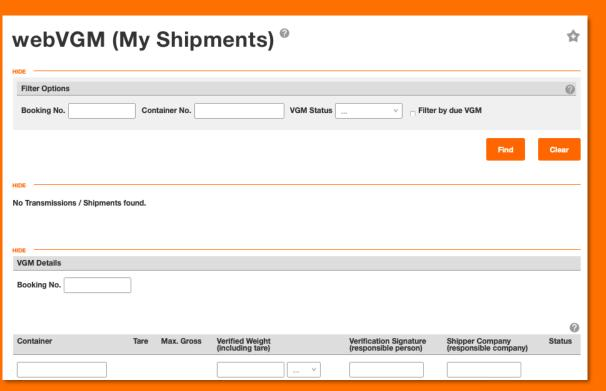
You can write your requests
that are not included in the
options such as BL
reservation requests here.







VGM





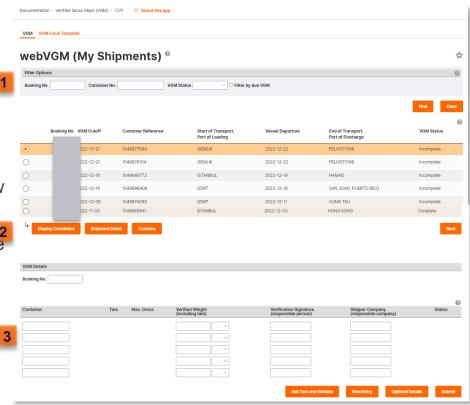
VGM

After entering your booking number:

From the <u>Display containers</u> option, you can draw the relevant containers and enter them.

Finally, you can submit it to the system using the submit button.

The information entered must be written in the Latin alphabet.

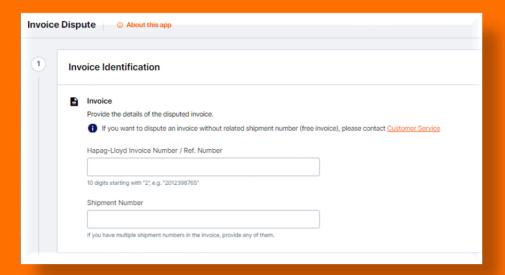




Invoice Dispute

Submitting a dispute has never been easier!

Don't let invoice disputes disrupt your business operations - try our new invoice dispute form today and experience the peace of mind that comes with streamlined dispute resolution.



You can get detailed information about the Invoice Dispute from here.



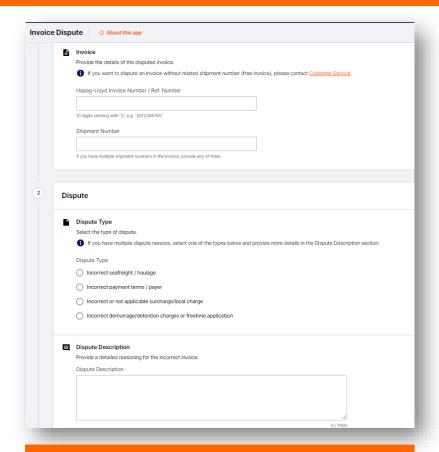
Invoice Dispute

To access our invoice dispute web solution, you must log in to our <u>website</u> using your credentials.

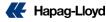
To submit a dispute, you will need the ten-digit Hapag-Lloyd invoice number. This number is often printed in addition to any local country invoice references and might be labelled differently in your country.

Here are a few hints that will help you:

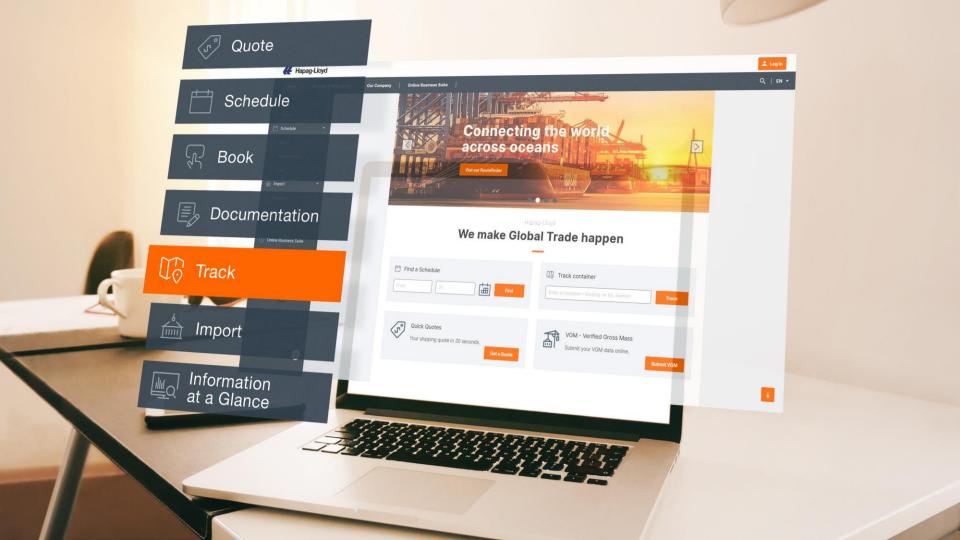
- □ Hapag-Lloyd invoice numbers have ten digits and start with a 2
- In some countries it's not labeled as Invoice Number but as "Ref."
- Mail address box must be filled with a mail address with an Hapag-Lloyd account.



Click here for more details.



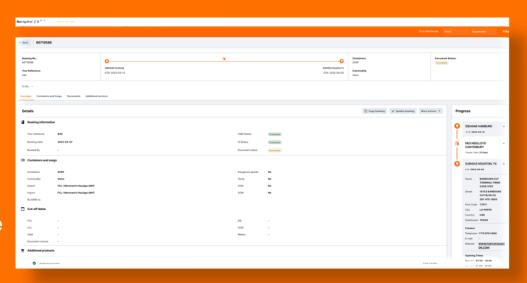
Select the reason for your dispute. Incorrect seafreight / haulage Dispute Incorrect Seafreight / Ocean Freight amount Incorrect Pre / Oncarriage related charges Dispute Type Select the type of dispute. Incorrect / different contract applied f you have multiple dispute reasons, select one of the types below and provide more details in the Dispute Description section. Dispute Type Incorrect seafreight / haulage Incorrect payment terms / payer Incorrect or not applicable surcharge/local charge Incorrect payment terms / payer Incorrect demurrage/detention charges or freetime application The payer was incorrectly assigned The invoice is already paid Incorrect or not applicable surcharge/local charge Booking related Incorrect demurrage/detention charges or freetime application Documentation related Incorrect origin timepending charges Import related Incorrect destination timepending charges Customs related O Port charge related



Navigator 2.0

Track your reservations in detail!

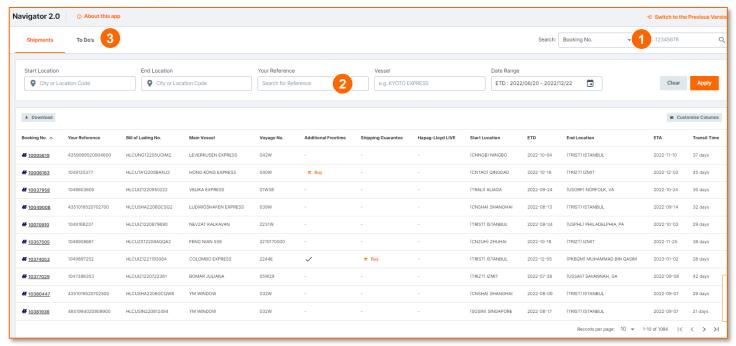
Stay informed of all your bookings: get all the details, live updates and documents about your loads and manage your bookings easily and in one place.



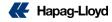
You can get detailed information about the Navigator here.



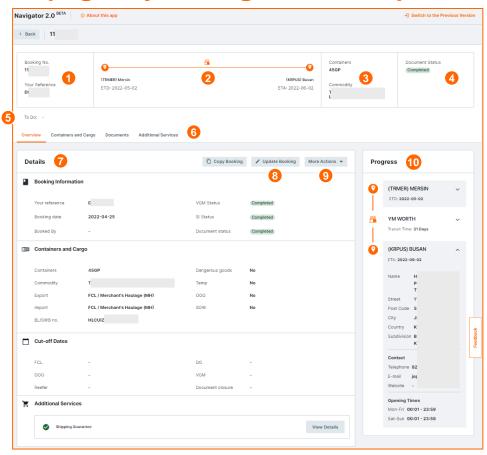
Hapag-Lloyd Navigator 2.0



- Advanced Search: Enjoy advanced search functionality using container, invoice or BL number and quickly find and track your shipments.
- **Filtering**: You can find your cargo more easily with your POL/POD, reference code, ship or ETD date.
- To Do's: You can follow the upcoming processes for your bookings here.



Hapag-Lloyd Navigator 2.0 Shipment Details View



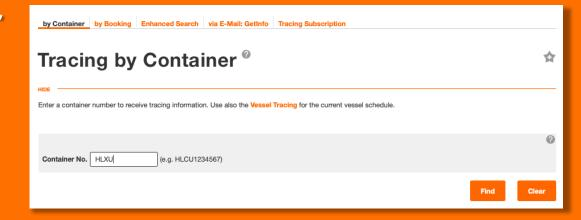
- **Object Booking Number & Reference:** Here you can see the selected reservation number and the linked reference.
- **Route:** End-to-end route details for the selected shipment.
- 3 Containers & Commodity: Container and commodity type for the selected shipment.
- Occument Status: Indicates whether there is a lack of documentation in your instruction.
- To Do: If an action is required on the selected shipment, it appears here.
- **Tabs:** You can find container and cargo details, documents and additional services such as free time here.
 - Documents tab includes invoice, booking confirmation, SWB original, arrival notice.
- **Booking Details:** It consists of 4 parts: Reservation Information, Containers and Cargo, Cut Off Dates and Additional Services Purchased (Shipping Guarantee, Additional FreeTime)
- 3 Update Booking: You can directly access the Reservation Change tool for the selected booking.
- More Actions: It gives you access to the most common links such as Customs, Instructions, webVGM, Port charges.
- 10 Process: The flow of the transport process.



Booking/Container Tracking

24/7 online tracking

Control your loads in real time whenever you need them.





Tracking

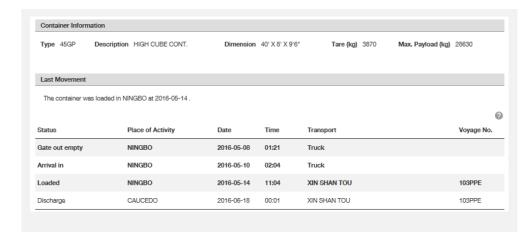
You can choose by container or by reservation, subscribe to tracking notifications and use the ship tracker for a ship's current schedule.

Track by Booking

Track by Container

Tracking Subscription

Vessel Tracker

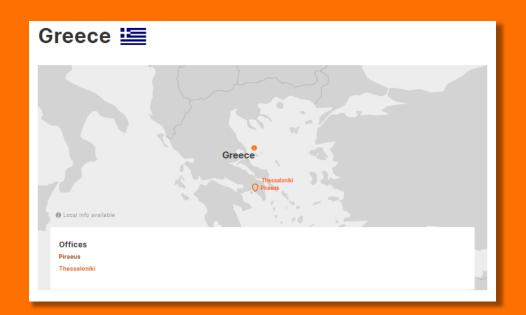




Greece Local Page

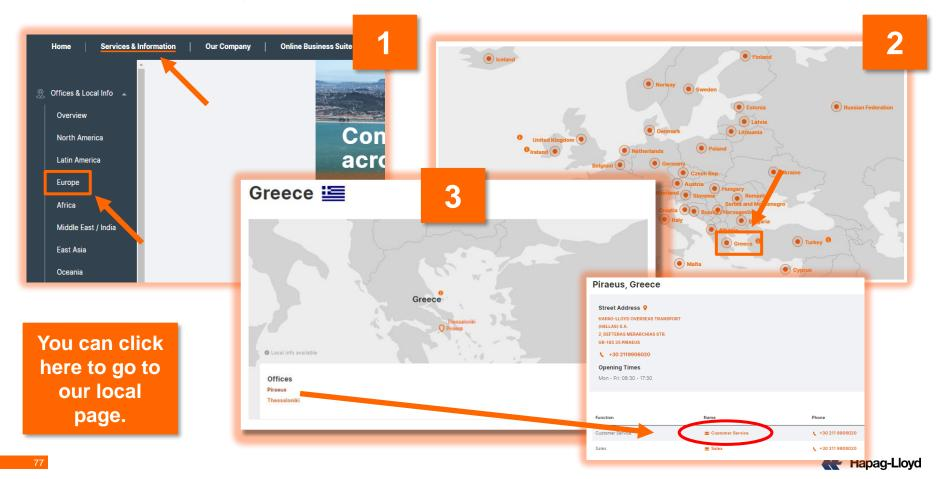
24/7 online tracking

Control your loads in real time whenever you need them.

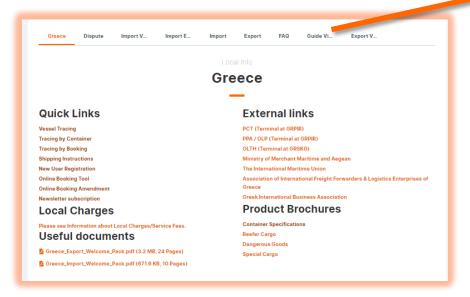


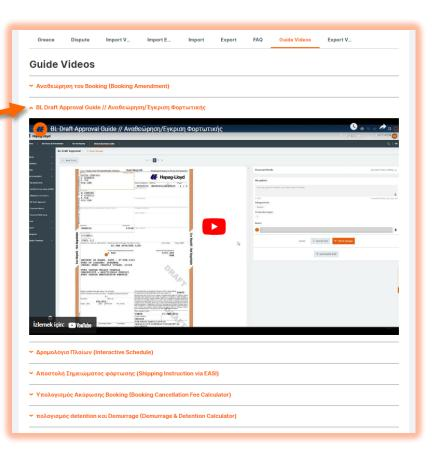


Greece Local Page



Greece Local Page







Contact Details

You can reach all our departments by calling our phone number below. You can reach the relevant representative directly by entering your case or loading number at the beginning of your call in order to reach the relevant customer service representative directly for all your questions and operational requests on the basis of loading.

Customer service: <u>greece@service.hlag.com</u>

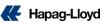
– Phone: +30 2119906020

The phone number +30 2119906020 only serves our customers who have a case, booking or pin number.

In order to create a case number, you must first send an e-mail to greece@service.hlag.com.

After the case number is created, you must enter your "case" number by dialing the department you want to connect to.

Other departments are not able to assist and transfer you, so we ask for your attention to progress in this way.





Thank you for listening.

